

Colour Selection Guide

CREATE YOUR HOME





Colour Selection Finding the right look for your home.

Create your perfect home with this stylish guide to internal and external colour schemes, created by top designers.

We have made things simple with a range of easy options for you to consider – so you can create a beautiful look for your new home.

> Rawson Homes Thrive. Affordable. Fast. Easy

Internal Colour Schemes

1. Consider your style.

Do you prefer light and bright or dark and moody? Do you like a particular furniture style?



2. Browse through our internal colour schemes.

Find one that you feel best suits your style. Speak to your new home consultant about your selections, they are here to help if you need it.



KITCHEN & BATHROOMS



Benchtop Laminate Urban Slate





FLOORING & TILING

United White Gloss (182174)*

Melamine White Cotton Matt



Main Floor and Wet Area Tiles Belga Charcoal (main floor - 450 x 450)* (wet area - 300 x 300)*



Carpet Park Regis Simpson 43/8793*



Premium Carpet Green Bay Tide (VC4555)*



Laminate Flooring to Entry, Hallway, Kitchen, Dining, Living and Family Oak Leaf Chalker's Ridge

WALLS & WINDOW FINISHES



Dulux Natural White PN1E1




Akoya

KITCHEN

This scheme comprises of a light-toned palette that brings softness into the space and lends itself to warm, natural finishes and timber. The fresh kitchen is softened with an Urban Grey benchtop and compliments Scandinavian or Coastal looks.

- A Cupboard colour Melamine White Cotton Matt
- B Benchtop Laminate Urban Slate
- C Kitchen Tiled Splashback United White Gloss (182174)*
- **D** Floor Tiles Belga Charcoal*







Caesarstone[®] Benchtop Urban™






Wet Area Wall Tiles Sphere White Gloss (1221637)*

Aura

KITCHEN

Aura is a fresh, crisp, classic white scheme. The monochromatic palette allows the space to be explored and personalised with layers of soft furnishings and accessories.

- A Cupboard colour Melamine Classic White Matt
- **B** Benchtop Laminate Snow Fabrini Matt
- **C** Kitchen Tiled Splashback United White Gloss (182174)*
- **D** Floor Tiles
- Belga Ivory*



On display at:

HomeWorld, Warnervale – Sienna 22 HomeWorld, Marsden Park – Aria 22 HomeWorld, Leppington – Zen 17

Cupboard Colour Melamine Classic White Matt

KITCHEN & BATHROOMS

Benchtop Laminate Snow Fabrini Matt



Overhead Cupboards Ravine Natural Oak

FLOORING & TILING

United White Gloss (182174)*



Main Floor and Wet Area Tiles Belga Ivory (main floor - 450 x 450)* (wet area - 300 x 300)*

Carpet Park Regis Bignell 40/8793



Premium Carpet Green Bay Bright (VC4529)*

Oak Leaf Maritime Oak

WALLS & WINDOW FINISHES



Feature Wall Colour Dulux Harold P15B7

PAGE 8







Caesarstone[®] Benchtop Osprey™








Laminate Flooring to Entry, Hallway, Kitchen, Dining, Living and Family

Wet Area Wall Tiles Sphere White Gloss (1221637)*

KITCHEN & BATHROOMS

Cupboard Colour Melamine Riga Salt Finegrain





Kitchen & Laundry Tiled Splashback United Grey Gloss*

Overhead Cupboards Ravine Char Oak

FLOORING & TILING




Carpet



Oak Leaf Nordic Oak

WALLS & WINDOW FINISHES



Wall Colour Dulux Natural White PN1E1

Premium Carpet

Green Bay Gulf (VC4520)*

Feature Wall Colour Dulux Mavora PN1A7



KITCHEN

The Echo scheme comprises of light wood grain cabinetry, which contrasts against the dark benchtop. The mixture of these materials creates form and space and allows the area to achieve an edgy, industrial feel.

A Cupboard colour Melamine Riga Salt Finegrain

On display at:

HomeWorld, Box Hill – Sienna 22

HomeWorld, Leppington – Allira 24

- **B** Benchtop Laminate Greystone Matt
- C Kitchen Tiled Splashback United Grey Gloss*
- **D** Floor Tiles Belga Charcoal*





Main Floor and Wet Area Tiles Belga Charcoal (main floor - 450 x 450)* (wet area - 300 x 300)*

Park Regis Bartlett 54/8793*







Caesarstone[®] Benchtop Oyster™





Wet Area Wall Tiles Sphere White Gloss (1221637)*

KITCHEN & BATHROOMS

Cupboard Colour

Melamine Cinder Matt

lvy

KITCHEN

This urban, contemporary scheme is developed using a blend of graphite greys and glossy whites. The on-trend materials are used to enhance the space to create a high contrast environment, with the use of mid-tone tiles to bring in elements of warmth.

- A Cupboard colour Melamine Cinder Matt
- **B** Benchtop
- Laminate Classic White Matt
- **C** Kitchen Tiled Splashback United Donkey Grey*
- **D** Floor Tiles Belga Taupe*

- On display at: HomeWorld, Marsden Park – Alysium 24 HomeWorld, Leppington – Vibe 21



Laminate Classic White Matt



Overhead Cupboards Ravine Char Oak

FLOORING & TILING



Main Floor and Wet Area Tiles Belga Taupe (main floor - 450 x 450)* (wet area - 300 x 300)*



Park Regis Bartlett 54/8793*



Premium Carpet Green Bay Gulf (VC4520)* Laminate Flooring to Entry, Hallway,

Kitchen, Dining, Living and Family Oak Leaf Paperbark

WALLS & WINDOW FINISHES





Dulux Vivid White



Dulux Boycott P15A7

Feature Wall Colour





Caesarstone[®] Benchtop Ocean Foam™









Wet Area Wall Tiles Sphere White Gloss (1221637)*

Pure

KITCHEN

Pure is a contemporary architectural palette that creates mood and interest. The dark grain cabinetry with the ice snow benchtop is designed to work cohesively with the greys to achieve a tonal gradient.

- A Cupboard colour Melamine Cavia Lini Matt
- **B** Benchtop Laminate Argento Stone
- **C** Kitchen Tiled Splashback United White Gloss (182174)*
- **D** Floor Tiles Belga Grey*

On display at: HomeWorld, Marsden Park – Onyx 24 HomeWorld, Box Hill – Vibe 21 Googong – Espy 22







KITCHEN & BATHROOMS

Cupboard Colour Melamine Cavia Lini Matt

Benchtop Laminate Argento Stone



Overhead Cupboards Ravine Tessuto Milan

FLOORING & TILING

United White Gloss (182174)*




Main Floor and Wet Area Tiles Belga Grey (main floor - 450 x 450)* (wet area - 300 x 300)*



Carpet Park Regis Bartlett 54/8793*



Premium Carpet Green Bay Crust (VC4552)*




Laminate Flooring to Entry, Hallway, Kitchen, Dining, Living and Family Oak Leaf Nordic Oak

WALLS & WINDOW FINISHES



Feature Wall Colour Dulux Namadji PN2E9







Caesarstone[®] Benchtop lce Snow™







Wet Area Wall Tiles Sphere White Gloss (1221637)*

Hamptons

KITCHEN

This colour scheme focuses on a light & bright palette typical to the Hamptons style. The Hamptons style brings a sophisticated yet beachy vibe to the home and is paired well with light linens, warm timbers and bold prints.

A Cupboard colour

Dulux Vivid White on Oberon Profile with Poly finish

B Benchtop

Laminate Carrara Matt

- **C** Kitchen Tiled Splashback United White Satin*
- **D** Floor Tiles Belga Taupe*

On display at:

North Rothbury, Hunter – Aria 22 HomeWorld, Leppington – Alysium 24

HomeWorld, Box Hill – Zepel 25

Caesarstone® Benchtop Premium Frosty Carrina™

Dulux Vivid White on Oberon Profile

Cupboard Colour

with Poly finish

Kitchen & Laundry Tiled Splashback United White Satin*

Laminate Carrara Matt

Benchtop

FLOORING & TILING

Belga Taupe 450 x 450*



Feature Wall Tiles Roman Carrara (BrickBond Pattern)*





Wet Area Floor Tiles Trek Carrara Rectified 300 x 300* Laminate Flooring to Entry, Hallway, Kitchen, Dining, Living and Family Oak Leaf Tawny Oak



Premium Carpet Green Bay Tide (VC4555)*

WALLS & WINDOW FINISHES



Dulux Ghosting Quarter

Dulux Ghosting



KITCHEN & BATHROOMS





Caesarstone[®] Benchtop Standard Osprey™





Wet Area Wall Tiles Sphere White Satin (1221638)*





Carpet Park Regis Bignell 40/8793



Roller Blinds Dawn White

External Colour Schemes

រា

1. The external of the house is the front cover of your new home. How do you want it to look? Light and fresh, contrasting or warm and cohesive?



2. Browse through our external colour schemes.

Find one that you feel best suits your style. Speak to your new home consultant about your selections, they are here to help if you need it.



COLOUR SELECTION GUIDE

Artison

EXTERNAL FINISHES

The Artison scheme is designed to create a chic point of difference to your home. The contrasting hues of light and dark accentuate the clean lines of the facade, and bring a calming balance to the design.

- A Fascia and Window Frames Surfmist[®]
- **B** Bricks PGH – Gibson (Off White Mortar, Ironed Joint)
- C Colorbond[®] Roof Monument®
- D Panel Lift Garage Door Basalt[®]
 - On display: HomeWorld, Leppington – Allira 24













Timbagrain Garage Door Coaba Dawn

Fascia & Window Frame

Surfmist®



EXTERNAL COLOURS

Single Storey: Bagged Paint Finish/Cladding Dulux Heifer

Double Storey: Cladding Dulux Whisper White B18 (Facade Dependant)




Timber Stained Battens Intergrain Charcoal (Ascot Facade only)

Front Door Dulux Heifer P14B2

Stained Front Door Intergrain Charcoal

ROOFING



Gutter Monument®

EXTERNAL TILE UPGRADES



Alfresco and Porch Tile Belga Charcoal Textured



EXTERNAL FINISHES

COLOUR SELECTION GUIDE













Driveway Charcoal



Roof Tiles including Sarking Monier - Atura | Profile - Sambuca

Heston

EXTERNAL FINISHES

This contemporary facade has a timeless feel. The combination of Stepney, Surfmist and Wallaby creates a contemporary design with a natural Australian feel.

- A Fascia and Window Frames Surfmist[®]
- **B** Bricks
- Austral Everyday Engage (Off White Mortar, Ironed Joint)
- C Colorbond[®] Roof Wallaby®
- D Panel Lift Garage Door Surfmist®
 - On display: HomeWorld, Leppington – Zen 17

EXTERNAL FINISHES

Fascia & Window Frame Surfmist®



Bricks Austral Everyday Engage (Off White Mortar, Ironed Joint)



Timbagrain Garage Door Coaba Dawn



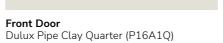
EXTERNAL COLOURS



Double Storey: Cladding Dulux Pipe Clay P16A1 (Facade Dependant)



Timber Stained Battens Intergrain Rich Chocolate (Ascot Facade only)



Stained Front Door Intergrain Rich Chocolate

ROOFING



Gutter Wallaby®

EXTERNAL TILE UPGRADES



Alfresco and Porch Tile Belga Grey Textured



D

COLOUR SELECTION GUIDE







Roof Tiles including Sarking Monier – Atura | Profile – Wild Rice

Marquis

EXTERNAL FINISHES

The well-defined Marquis gives a tailored finish to any home. The Mud Pack and Woodland Grey colour tones ensure the facade will enhance any streetscape.

- A Fascia and Window Frames Woodland Grey®
- **B** Bricks

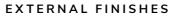
Austral – Everyday – Leisure (Off White Mortar, Ironed Joint)

- C Colorbond[®] Roof Woodland Grey®
- D Panel Lift Garage Door Woodland Grey[®]
 - On display:

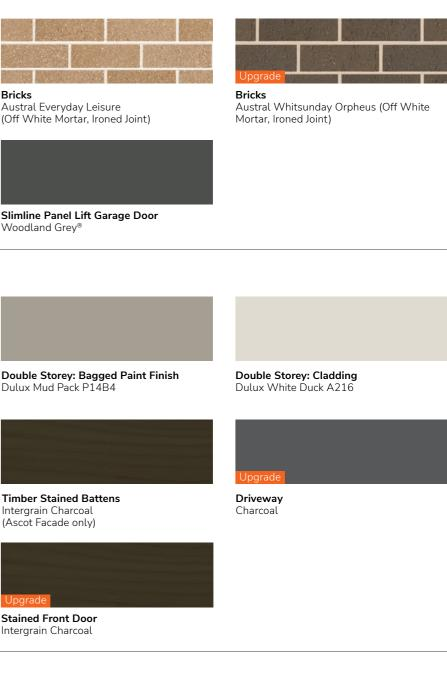




HomeWorld, Marsden Park – Alysium 24 HomeWorld, Leppington – Vibe 21








Bricks



Timbagrain Garage Door Classic Cedar

Woodland Grey®




EXTERNAL COLOURS






Painted Timber Posts Dulux Terrible Billy PN1B9 (Vogue & Deco Facade only)

Dulux Mud Pack P14B4





Front Door Dulux Terrible Billy PN189

ROOFING



Colorbond® Roof Woodland Grey®

Gutter Woodland Grey®

EXTERNAL TILE UPGRADES



Alfresco and Porch Tile Belga Charcoal Textured



Roof Tiles including Sarking Monier – Atura | Profile – Wollemi

Nexus

EXTERNAL FINISHES

The warm colour palette, natural timber grains and netural tones of the Nexus facade sets the tone for a welcoming home.

- A Fascia and Window Frames Woodland Grey[®]
- **B** Bricks PGH – Desert – Sinai
- (Off White Mortar, Ironed Joint)
- C Colorbond[®] Roof Woodland Grey®
- D Panel Lift Garage Door Gully®





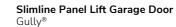
EXTERNAL FINISHES



Bricks PGH Desert Sinai (Off White Mortar, Ironed Joint)




Timbagrain Garage Door Coaba Dawn



EXTERNAL COLOURS



Double Storey: Cladding Dulux Paving Stone P15A3



Painted Timber Posts Dulux Paving Stone P15A3 (Vogue & Deco Facade only)



Stained Front Door Intergrain Rich Chocolate

ROOFING

Dulux Namadji GR22

Front Door



Gutter Woodland Grey®

EXTERNAL TILE UPGRADES



Alfresco and Porch Tile Belga Charcoal Textured

COLOUR SELECTION GUIDE

















Double Storey: Bagged Paint Finish Dulux Namadji GR22

Driveway Charcoal

Roof Tiles including Sarking Monier – Atura | Profile – Aniseed

Seneca

EXTERNAL FINISHES

The Seneca is a clean curated scheme. The Dune and Grey Pebble Half features on the facade to create a premium, fresh and clean finish.

- A Fascia and Window Frames Surfmist[®]
- **B** Bricks

PGH – Desert – Sinai (Off White Mortar, Ironed Joint)

- C Colorbond[®] Roof Dune®
- D Panel Lift Garage Door Surfmist[®]

EXTERNAL FINISHES

Fascia & Window Frame Surfmist[®]







Timbagrain Garage Door Classic Cedar



EXTERNAL COLOURS



Single Storey: Bagged Paint Finish/Cladding Dulux Grey Pebble Half P14B1H

Double Storey: Cladding Dulux Grey Pebble Half P14B1H



Timber Stained Battens Intergrain Rich Chocolate (Ascot Facade only)



Front Door Dulux Calf Skin P14B3

Intergrain Rich Chocolate

ROOFING

Dulux Calf Skin P14B3

(Vogue & Deco Facade only)



Gutter Dune®

EXTERNAL TILE UPGRADES



Alfresco and Porch Tile Belga Taupe Textured (79939) 450 x 450




PAGE 27

D











EXTERNAL FINISHES



Fascia & Window Frame Surfmist®

Bricks

PGH Gibson


Bricks Austral Blackbutt



Slimline Panel Lift Garage Door Surfmist®

EXTERNAL COLOURS

(Off White Mortar, Ironed Joint)



EXTERNAL TILE UPGRADES



Alfresco and Porch Tile Belga Taupe Textured (79939) 450 x 450

Baltica

Hamptons and Cove Facades Only

EXTERNAL FINISHES

The Baltica scheme is an urban take on the Hamptons style with the use of the dark cladding & render colour. The Surfmist roof, matching timber posts and timber accents create a striking contrast to the dark render, which will stand out in any streetscape.

- Curated for the Hamptons and Cove Facades.
- A Fascia and Window Frames Surfmist[®]
- **B** Colorbond[®] Roof Surfmist[®]
- C Slimline Panel Lift Garage Door Surfmist[®]









EXTERNAL FINISHES




Fascia & Window Frame Surfmist®

Bricks Austral Everyday Engage (Off White Mortar, Ironed Joint)

EXTERNAL COLOURS



Double Storey: Cladding Dulux Baltic Beige



Front Door Surfmist®

ROOFING



EXTERNAL TILE UPGRADES



Alfresco and Porch Tile Belga Grey Textured 450 x 450

Cove

Hamptons and Cove Facades Only

EXTERNAL FINISHES

The Cove scheme exudes coastal vibes with its neutral tones. The light grey roof compliments the warm render colour and the timber posts. This continues through to the Surfmist front door which provides a welcoming entrance. Curated for the Hamptons and Cove Facades.

Surfmist®

- **B** Colorbond[®] Roof Wallaby®
- A Fascia and Window Frames C Slimline Panel Lift Garage Door Surfmist®





Slimline Panel Lift Garage Door Surfmist[®]



Double Storey: Render Dulux Baltic Beige



Driveway Charcoal



EXTERNAL FINISHES

Fascia & Window Frame

Bricks Austral Everyday Engage (Off White Mortar, Ironed Joint)

EXTERNAL COLOURS

Surfmist®

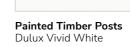


Single Storey: Render/Cladding Dulux Paving Stone

Double Storey: Cladding Dulux Paving Stone



Double Storey: Render Dulux Paving Stone



ROOFING



Gutter Woodland Grey®

EXTERNAL TILE UPGRADES



Alfresco and Porch Tile Belga Ivory Textured 450 x 450

Osprey Hamptons and Cove Facades Only

EXTERNAL FINISHES

The Osprey scheme pays homage to the classic Hamptons look. The Dulux Vivid White timber posts and timber accents add depth to the facade, without a lot of contrast. The mid-grey roof draws your eyes through the clean lines of these facades.

Curated for the Hamptons and Cove Facades.

- A Fascia and Window Frames Surfmist®
- **B** Colorbond[®] Roof Woodland Grey®
- C Slimline Panel Lift Garage Door Surfmist®

On display: HomeWorld, Leppington – Alysium 24







Slimline Panel Lift Garage Door Surfmist[®]



Front Door Dulux Vivid White



Driveway Charcoal



Roof Tiles including Sarking Monier – Atura | Profile – Wollemi



For more information, please ask your new home consultant or call 1300 223 345.

rawsonhomes.com.au

DISCLAIMER: *House type dependent. References to block size are based upon a standard block which is up to 700m2 with up to 1m fall across the block. "M" class soil classification, all services within boundaries, Garage setback up to 5.5m from front boundary. even cut and fill.

Rawson Homes Thrive considers safety in every aspect of your home, from design through to handover. During the construction phase, all components, including those that are at a height of 3.0 metres or more, can be completed safely due to Rawson Homes Thrive strict policies, work methods and safety controls. However, once the finished house is handed over to the client, Rawson Homes Thrive can no longer ensure the safety of any person that needs to maintain any components (for example, but not limited to, light fittings, fixtures, antennas or gutter cleaning). The client must be aware that the maintenance of any components that are at a height of 3.0 metres or more, will require the implementation of adequate safety control measures and the service of a qualified person that is trained in safe work at heights

- In respect of all home designs contained in this brochure, the term "Materials" includes:
- all images of any kind produced by Rawson Homes Thrive; and
- pictures of fixtures, fittings (lighting, electrical or otherwise) or finishes, landscaping and outdoor items, floor
 coverings, doors, furniture, kitchen, bathroom and decorative items.
- The Materials are visual aids and are for illustrative purposes only. Dimensions, sketches and comput
- renderings are approximate only. The Materials do not constitute a binding representation, warranty, obligation or guarantee as to a final product and you may not rely on them as such.

Materials may show items:

- outside specifications described in this brochure
- · not supplied by Rawson Homes Thrive (which are subject to third party supply arrangements); or
- · only available in certain home designs; or
- only available when specifically selected as inclusions, which are not included in the price of standard inclusions for a particular home design (as described on the website).
- If an item is stated in the Materials to be a specified inclusion Rawson Homes Thrive reserves the right to substitute a specified inclusion for an item of equivalent quality and/or finish.

Rawson Homes Thrive will not be liable for any loss or damage resulting from your reliance on the Materials. Rawson Homes Thrive may make amendments to the homes referred to in this document at any time, in which case the Materials may no longer represent the final product. Customers must first speak to a Rawson Homes Thrive consultant to obtained detailed home pricing for different designs and inclusions. Each customer's Contract of Sale contains specific details of inclusions and exclusions,as well as full details and

terms and conditions.

Builders Licence Number NSW 301349C | ABN 99 613 679 333.